# de novo assembly

Rayan Chikhi

Pennsylvania State University

Workshop On Genomics - Cesky Krumlov - January 2013

#### Course structure

#### Topics I want to convey through this lecture:

- Short intro
- Basic definitions : what an assembly is.
- Fundamentals: what should I know to run an assembler?
- Metrics : what a satisfactory assembly is.
- Software: how to choose an assembler in 2013.

### YOUR INSTRUCTOR IS..

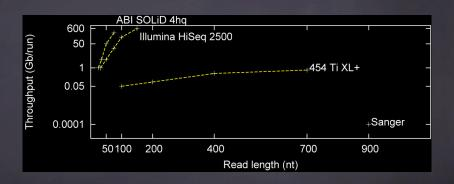
- PhD at INRIA / ENS Cachan, France
- Postdoc at Penn State, USA

#### Research:

- Paired string graphs
- Targeted assembly
- Ultra-low memory assembly
- Constant-memory k-mer counting

@RayanChikhi on Twitter "Rayan Chikhi" on Google for my web page

# NGS



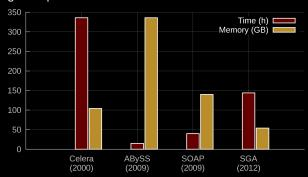
### NGS FUTURE

- PacBio Longer reads (5 kbp), low throughput, accuracy not a problem anymore. Great for gap-filling today.
- Nanopore No data yet. Possibly very long reads (10 kbp), very low throughput. Won't replace Illumina for all applications
  - Illumina Will remain medium-sized reads. Currently the only player for large genomes. RNA-seg, metagenomics.

#### ASSEMBLY DIFFICULTY

DNA assembly is still a difficult problem in 2013.

1. High computational resources



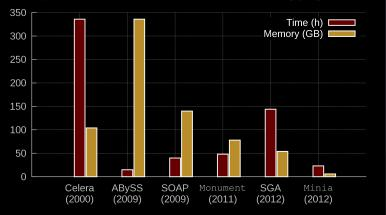
2. Hard to find an optimal solution

Conclusions of the GAGE benchmark (2012): in terms of assembly quality, there is no single best de novo assembler

#### ASSEMBLY DIFFICULTY

DNA assembly is still a difficult problem in 2013.

1. Efficiency: still an area of active research. We're making progress..



2. Quality: making progress empirically (see SOAPdenovo2 [2013])..

### PLAN

What is a de novo assembly Description Short Exercice

Some useful assembly theory
Graphs
Contigs construction
Exercise

How to evaluate an assembly Reference-free metrics Metrics using a reference

Assembly software
DNA-seq assembly
RNA-seq assembly
Tips

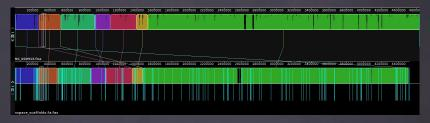
Minia

## Definition of an assembly

(a trickier question than it seems)

Set of sequences which best approximate the original sequenced material.

Example of a reference genome (top), and an assembly aligned to it (bottom, sequences separated by blue lines).



Simple facts, the aligned assembly is:

- smaller than the reference,
- fragmented

### Some vocabulary:

Read Any sequence that comes out of the sequencer Paired read  $read_1$ , gap  $\leq 500$  bp,  $read_2$  Mate-pair  $read_1$ , gap  $\geq 1$  kbp,  $read_2$  Single read Unpaired read k-mer Any sequence of length k

Contig gap-less assembled sequence

### EXERCICE

#### Here is a set of reads:

```
TACAGT
CAGTC
AGTCA
CAGA
```

- 1. How many k-mers are in these reads (including duplicates), for k = 3?
- 2. How many distinct k-mers are in these reads?
  - (i) for k = 2
  - (ii) for <math>k = 3
  - ► (iii) for *k* = 5
- 3. It appears that these reads come from the (toy) genome TACAGTCAGA. What is the largest *k* such that the set of *k*-mers in the genome is exactly the set of *k*-mers in these reads?
- 4. For any value of k, what is a mathematical relation between N, the number of k-mers (incl. duplicates)in a sequence, and L, the length of that sequence?

# EXERCICE (SOLUTION)

#### Here is a set of reads:

```
TACAGT
CAGTC
AGTCA
CAGA
```

- 1. How many k-mers are in these reads (including duplicates), for k=3?
- 2. How many *distinct k*-mers are in these reads?
  - (i) for k = 2.7
  - $\triangleright$  (ii) for k=3, 7
  - (ii) for k = 5, 4
- 3. It appears that these reads come from the (toy) genome TACAGTCAGA. What is the largest *k* such that the set of *k*-mers in the genome is exactly the set of *k*-mers in these reads?
- 4. For any value of k, what is a mathematical relation between N, the number of k-mers (incl. duplicates)in a sequence, and L, the length of that sequence ? N = L k + 1

### PLAN

What is a de novo assembly
Description
Short Exercice

Some useful assembly theory
Graphs
Contigs construction

Exercice

How to evaluate an assembly Reference-free metrics Metrics using a reference

Assembly software
DNA-seq assembly
RNA-seq assembly
Tips

Minia

# **GRAPHS**

A graph is a set a nodes and a set of edges (directed or not).



#### GRAPHS FOR SEQUENCING DATA

Overlaps between reads is the fundamental information used to assemble. Graphs permit to represent these overlaps.

Two different types of graphs for sequencing data are known:

- de Bruijn graphs

Generally used with Illumina data

- string graphs

Generally used with 454 data

#### DE BRUIJN GRAPHS

### A **de Bruijn** graph for a fixed integer k:

- 1. **Nodes** = all k-mers (k-length sub-strings) present in the reads.
- 2. For each (k + 1)-mer x present in the reads, there is an **edge** between the k-mer prefix of x and the k-mer suffix of x.

Exemple for k = 3 and a single read :

ACTG

ACT --> CTG

### DE BRUIJN GRAPHS

Example for many reads and still k = 3.

ACTG CTGC TGCT



### DE BRUIJN GRAPHS: REDUNDANCY

What happens if we add redundancy?

ACTG ACTG CTGC

CTGC

CTGC TGCT

TGCT

dBG, k = 3:



### DE BRUIJN GRAPHS: ERRORS

How is a sequencing error impacting the de Bruijn graph?

ACTG
CTGC
CTGA
TGCT

dBG,  $\overline{k} = 3$ :



### **DE BRU**IJN GRAPHS: REPEATS

What is the effect of a small repeat on the graph?

```
ACTG CTGC TGCT GCTG CTGA TGAC dBG, k=3:
```



#### STRING GRAPHS: OVERLAP GRAPHS

Definition of an **overlap graph**. It is *almost* a string graph.

- 1. Nodes = reads.
- 2. Two nodes are linked by an **edge** if both reads overlap 1.

Example for k = 3 and a single read :

ACTG

**ACTG** 

<sup>1.</sup> The definition of overlap is voluntarily fuzzy, there are many possible definitions.

#### **OVERLAP GRAPHS**

Given k > 0, we say that r and r' **overlap** if a suffix of r of length l > k is *exactly* a prefix of r' of similar length.

Overlap graph for k=3, ACTGCT (overlap of length 5) GCTAA (overlap of length 3)



#### STRING GRAPHS: OVERLAP GRAPHS

A string graph is obtained from an overlap graph by removing redundancy:

- redundant reads (those fully contained in another read)
- transitively redundant edges(if  $a \rightarrow c$  and  $a \rightarrow b \rightarrow c$ , then remove  $a \rightarrow c$ )

# FROM OVERLAP GRAPHS TO STRING GRAPHS

**Overlap** graph for k = 3,



**String** graph for k = 3,

ACTGCT — GCTAA

The read CTGCT is contained in ACTGCT, so it is redundant

### COMPARISON STRING GRAPH / DE BRUIJN GRAPH

On the same example, compare the de Bruijn graph with the string graph:

ACTGCTA CTGCTA GCTAA

String graph, k = 3:

de Bruijn graph, k = 3:

 $ACT \longrightarrow CTG \longrightarrow TGC \longrightarrow GCT \longrightarrow CTA \longrightarrow TAA$ 

# STRING GRAPH / DE BRUIJN GRAPH (2)

GAT -

Let's add an error: ACTGCT CTGATA GCTAA String graph, k = 3: **ACTGCT CTGATA GCTAA** de Bruijn graph, k = 3:  $\mathsf{ACT} \longrightarrow \mathsf{CTG} \longrightarrow \mathsf{TGC} \longrightarrow \mathsf{GCT} \longrightarrow \mathsf{CTA} \longrightarrow \mathsf{TAA}$ 

# STRING GRAPH / DE BRUIJN GRAPH (2)

How to "fix" the string graph?  $\rightarrow$  use a relaxed definition of overlaps. String graph where overlaps may ignore 1 error, k=3:

ACTGCT  $\longrightarrow$  CTGATA  $\longrightarrow$  GCTAA

de Bruijn graph, k=3:

ACT  $\longrightarrow$  CTG  $\longrightarrow$  TGC  $\longrightarrow$  GCT  $\longrightarrow$  CTA  $\longrightarrow$  TAA

# STRING GRAPH / DE BRUIJN GRAPH (3)

#### So, which is better?

- String graphs capture whole read information
- de Bruijn graphs are conceptually simpler :
  - single node length
  - single overlap definition

Historically, string graphs were used for long reads and de Bruijn graphs for short reads.

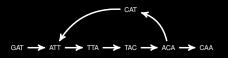
#### How does one assemble using a graph?

### Assembly in theory

[Nagarajan 09]

Return a path of *minimal length* that traverses **each node at least once**.

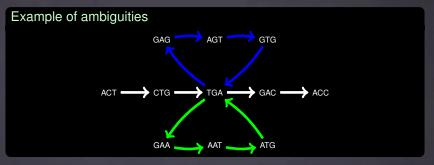




The only solution is GATTACATTACAA.

#### **ASSEMBLY IN PRACTICE**

Because of ambiguities and low-coverage region, a single path is almost never found is theory, and is really never found in practice.



### Assembly in practice

Return a **set of paths** covering the graph, such that *all possible assemblies* contain these paths.

### Solution of the example above

The assembly is the following set of paths:

{ACTGA, TGACC, TGAGTGA, TGAATGA}

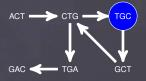
#### CONTIGS CONSTRUCTION

Contigs construction from a graph (de Bruijn or string).

The naive way is to enumerate all *node-disjoint* **simple paths**.

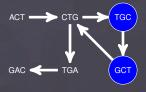
Node-disjoint means that two different paths cannot share a node. (Edge-disjoint simple paths also work).

dBG, k = 3:



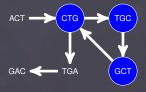
Contigs:

dBG, k = 3:



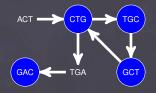
Contigs:

dBG, k = 3:



Contigs : CTGCT

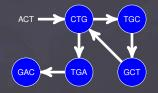
dBG, k = 3:



Contigs : CTGCT

# CONTIGS CONSTRUCTION EXAMPLE

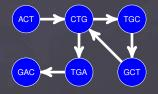
dBG, k = 3:



Contigs : CTGCT TGAC

# CONTIGS CONSTRUCTION EXAMPLE

dBG, k = 3:




Contigs : CTGCT TGAC ACT

#### HOW AN ASSEMBLER WORKS

[Velvet, ABySS, SOAPdenovo, SGA ..]

1) Construct a graph from the reads.



2) Likely sequencing errors are removed.



- 3) Known biological events are removed.
- 4) Finally, **simple paths** (i.e. contigs) are returned.

# SHORT NOTE ON REVERSE COMPLEMENTS

Because sequencing isn't strand-directed:

In assembly, we always identify a read with its reverse complement.

E.g : AAA = TTT, ATG = CAT

## **EXERCICE**

In this exercice, for simplicity, ignore reverse complements. Reference genome: TACAGTCAGA.

Reads:

TACAGT CAGTC AGTCA TCAGA

- 1. Construct the de Bruijn graph for k = 3. (Reminder: nodes are k-mers and edges correspond to (k + 1)-mers)
- 2. How many contigs can be created? (stopping at any branching)
- 3. At which value of *k* is there a single contig (i.e., no branching)?
- 4. (bonus) Find a mathematical relationship between  $k_a$ , the smallest value of k for which a genome can be assembled into a single contig, and  $\ell_r$ , the length of the longest exactly repeated substring in that genome.

# EXERCICE (SOLUTION)

In this exercice, for simplicity, ignore reverse complements. Reference genome: TACAGTCAGA.

#### Reads:

```
TACAGT
CAGTC
AGTCA
TCAGA
```

- Construct the de Bruijn graph for k = 3.
   (Reminder: nodes are k-mers and edges correspond to (k + 1)-mers)
- 2. How many contigs can be created? (stopping at any branching) 3
- 3. At which value of k is there a single contig (no branching)? 4
- 4. Find a mathematical relationship between  $k_a$ , the smallest value of k for which a genome can be assembled into a single contig, and  $\ell_r$ , the length of the longest exactly repeated substring in that genome.

$$k_a = \ell_r + 1$$

## PLAN

What is a de novo assembly

Description

Short Exercice

Some useful assembly theory
Graphs
Contigs construction
Exercise

How to evaluate an assembly Reference-free metrics Metrics using a reference Exercice

Assembly software
DNA-seq assembly
RNA-seq assembly
Tips

Minia

## **METRICS**

- **Preamble**: There is no trivial total order (i.e. ranking) between assemblies.
  - Why? > 2 independent criteria to optimize (e.g., total length, and average size of assembled sequences)
  - **Example** Would you rather have an assembly with good coverage and short contigs, or an assembly with mediocre coverage and long contigs?

## REFERENCE-FREE METRICS

- Number of contigs/scaffolds
- Total length of the assembly
- Length of the largest contig/scaffold
- Percentage of gaps in scaffolds ('N')
- N50 of contigs/scaffolds
- Overlooked but very important : internal consistency
- Number of predicted genes

## REFERENCE-FREE METRICS: N50

N50 = Largest contig length at which longer contigs cover 50% of the total **assembly** length NG50 = Largest contig length at which longer contigs cover 50% of the total **genome** length



If you didn't know N50, write down the definition down, there will be an exercice;)

## A practical way to compute N50:

- Sort contigs by decreasing lengths
- Take the first contig (the largest): does it cover 50% of the assembly?
- If yes, this is the N50 value. Else, try the next one (the second largest), and so on..

#### REFERENCE-FREE METRICS: INTERNAL CONSISTENCY

Rarely appears in assemblers articles but extremely useful in *de novo* projects.

**Internal consistency**: Percentage of paired reads correctly aligned back to the assembly (*happy* pairs).

Allows to locate certain types of misassemblies (mis-joins).

Recent tools enable to compute this metric :

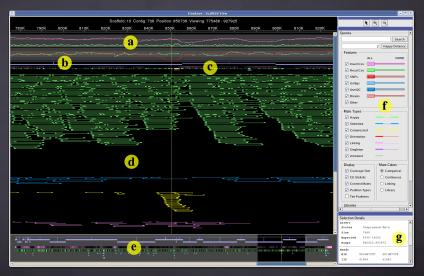
- REAPR<sup>2</sup>
- FRCurve<sup>3</sup>

[F. Vezzi (Plos One) 2013]

<sup>2.</sup> Google: REAPR assembly

<sup>3.</sup> Google: FRCurve

## INTERNAL CONSISTENCY: EXAMPLE

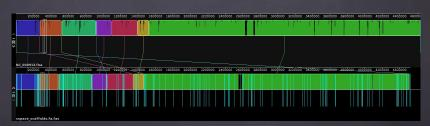


Hawkeye software

## METRICS USING A REFERENCE: COVERAGE

Given an assembly aligned to a reference.

**Coverage** Percentage of bases in the reference which are covered by the alignment.



# METRICS USING A REFERENCE: ASSEMBLY ERRORS

Also requires that the assembly is aligned to a reference.

- Number of substitutions.
- Number of small indels
- Number *misjoins*, i.e. splitted contigs or scaffolds

# ASSEMBLY ERRORS (2)

Is there a "global" accuracy metric?

**Allpaths**: % of blocks (< 10kbp) aligning with > 90% identity.

Assemblathon 1: Number of structural errors (indels, misjoins) in the

adjacency graph [Paten 11].

**QUAST**: Number of splitted alignments.


## **ASSEMBLY QUALITY SOFTWARE**

## In order of preference:

- 1. With or without a reference genome, the QUAST software is highly recommended.
- 2. Assemblathon and GAGE evaluation scripts
- 3. Many perl/python scripts can compute basic reference-free metrics (N50).

## **EXERCICE**


Here are two assemblies, aligned to the same reference :



- For each, compute the following metrics :
  - ► Total size of the assembly, N50, NG50 (bp)
  - ► Coverage (%)
- Which one is better than the other?

# **EXERCICE (SOLUTION)**

Here are two assemblies, aligned to the same reference :



- For each, compute the following metrics :
  - ► Total size of the assembly (19 bp, 18 bp), N50 (6 bp, 9 bp), NG50 (6 bp, 5 bp)
  - ► Coverage (%) (90, 90)
- Which one is better than the other? (I would say first one)

## PLAN

What is a de novo assembly
Description
Short Exercice

Some useful assembly theory
Graphs
Contigs construction

How to evaluate an assembly Reference-free metrics Metrics using a reference Exercice

Assembly software
DNA-seq assembly
RNA-seq assembly
Tips
Exercice

Minia

#### LANDSCAPE

- Before Illumina Hi-Seq: Newbler for 454 (reads > 200 bp), any de Bruijn graph assembler for Illumina (reads < 100 bp).</li>
- Now and later: 150 bp reads, high coverage, mate pairs: grey area for assembly techniques.

# SHORT-READ ASSEMBLERS

| Assembler  | Method    | Error Corr.  | Remarks  |
|--|-----------|--------------|--|
| Euler Velvet ABySS, CLC- bio, Meraculous, SOAPdenovo | de Bruijn | pre-assembly | Pioneer  |
|  | de Bruijn | in-assembly  | (still) Popular  |
|  | de Bruijn | in-assembly  | Parallel, large genomes  |
| Allpaths LG  | de Bruijn | pre-assembly | Needs short/long inserts Multi-k Long reads Parallel short/long reads Compressed, promising ultra-low memory |
| IDBA   | de Bruijn | pre-assembly |  |
| Newbler, Celera                                      | String    | in-assembly  |  |
| Ray  | de Bruijn | in-assembly  |  |
| SGA, Fermi   | String    | pre-assembly |  |
| Minia  | de Bruijn | in-assembly  |  |

#### DE NOVO METAGENOMIC/RNA ASSEMBLERS

de novo metagenomic assemblers :

**Genovo**: Pioneer. Assembles up to 10<sup>5</sup> 454 reads <sup>4</sup>.

Meta-Idba: based on IDBA..

RayMéta: based on Ray..

Too early to tell a preferred method.

de novo RNA assemblers :

Oases: Pioneer. A post-processing step for Velvet.

Trinity: de facto reference method 6

Trans-Abyss: based on ABySS

SOAP-Trans: based on SOAPdenovo

<sup>4.</sup> Recomb 2010, http://cs.stanford.edu/genovo/

<sup>5.</sup> http://metavelvet.dna.bio.keio.ac.jp/

<sup>6.</sup> http://trinityrnaseq.sourceforge.net/

# Personal experience (for Illumina assembly)

If I had to choose one..

Your data follows the Broad recipe Allpaths-LG

General purpose SOAPdenovo2

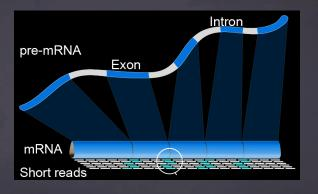
If not enough memory Minia

454 Newbler

**RNA-Seq** Trinity

Metagenome RayMéta (?)

## RNA-SEQ AND ASSEMBLY

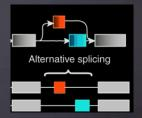


Goal: reconstruct mRNA sequences

## RNA-SEQ ASSEMBLY

- Short contigs
- Uneven coverage
- Contigs are re-used

average mRNA length : 2 kbp varying expression levels alternative splicing



## RNA-SEQ ASSEMBLY

## Despite these differences, DNA-seq assembly methods apply:

- Construct a de Bruijn graph (same as DNA)

- Output contigs (same as DNA)

- Allow to re-use the same contig in many different transcripts (new part)

# RNA-SEQ ASSEMBLY: TRINITY



# Quick overview of Trinity steps:

- Inchworm
- Chrysalis
- Butterfly

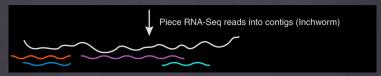
## RNA-SEQ ASSEMBLY: TRINITY



- Inchworm de Bruijn graph construction, part 1
- Chrysalis de Bruijn graph construction, part 2, then partitioning
- Butterfly Graph traversal using reads, isoforms enumeration

## RNA-SEQ ASSEMBLY: TRINITY - 1

Inchworm - de Bruijn graph construction, part 1

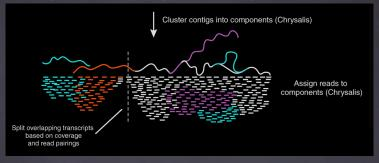


Using k-mers, construct contigs carelessly.

Contigs might correspond to the most abundant isoform, but no guarantee.

## RNA-SEQ ASSEMBLY: TRINITY - 2

Chrysalis - de Bruijn graph construction, part 2, then reads partitioning



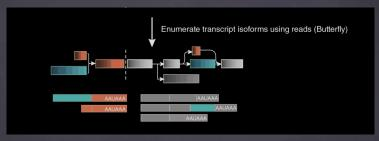
By overlapping Inchworm contigs, construct the true de Bruijn graph.

#### Then,

Partition the graph and output the reads aligning to each partition.

## RNA-SEQ ASSEMBLY: TRINITY - 3

Butterfly - Graph traversal using reads, isoforms enumeration



Traverse each de Bruijn graph partition to output isoforms

Difference with DNA-seq assembly: isoforms are, by definition, not k-mer-disjoint.

TIPS

General assembly advice follows

#### THE *k* PARAMETER

There is no optimal k-mer size, it varies with each dataset.

#### A few things to keep in mind:

- Low limit : For common genomes sizes (10 Mbp 1 Gbp), there is a high chance that any  $\approx$  12-mers will be repeated in many locations ( $4^{12}=16\cdot 10^6$ ).
- High limit : with very good error-correction, the Broad typically uses k = |readlen| 1..
- Ideally, k should be the highest value such that each error-free k-mer is present  $\geq 2$  times in the reads.
- If you have time, re-assemble with many different *k* values.

UPDATE (8/11/2013): Google our new tool: "KmerGenie".

#### **ERROR CORRECTION**

Except if you have excellent coverage, error-correction may help getting better assemblies.

- Allpaths-LG stand-alone error corrector (highly recommended)
- Quake
- SOAPdenovo stand-alone corrector

A good assembly is typically done with several pre-correction stages :

- low-quality reads removal
- trimming
- overlapping paired reads merged into single reads

## SCAFFOLDING

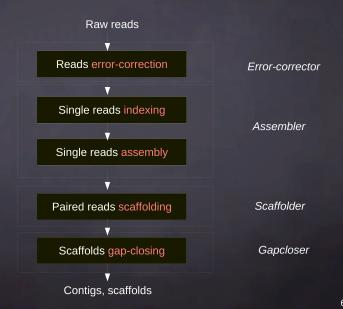
Scaffolding is the step that maps paired reads to contigs in order to create scaffolds.

If an assembly software returns scaffolds, that means that it includes its own scaffolder (SOAP, SGA, ABySS, Velvet..).

Several stand-alone scaffolders are also developped, and some give good practical results.

E.g. : SSPACE (generally outperforms Bambus 2, Opera, etc..) I haven't tried it yet, but SOAPdenovo2 scaffolder looks promising.

# TYPICAL PIPELINE A typical assembly pipeline



## LAST EXERCICE

#### Reads:

- 1. AGTC
- 2. TCAA
- 3. AATT
- 4. GTCT
- 5. TATT
- 6. TCTA
- 1. Assemble these reads
- 2. What was special about this genome?

# LAST EXERCICE (SOLUTION)

- 1. AGTCAATT
- 2. "diploid genome", 1 SNP

### PLAN

## What is a de novo assembly

Description

Short Exercice

### Some useful assembly theory

Graphs

ontigs construction

Exercice

#### How to evaluate an assembly

Reference-free metrics

Metrics using a reference

Exercice

#### Assembly software

DNA-seq assembly

RNA-seq assembly

Tips

Exercic

#### Minia

Analysis

Assembly aspects

Results

Short case study : assembling a human genome with Minia

## MINIA

How the assembler Minia works: Warning: slides taken from a computer science talk

- 1. Storing the de Bruijn graph in memory
- 2. Actual contigs construction procedure

## de Bruijn graph

[Idury, Waterman 95]

Nodes are k-mers, edges are (k-1)-overlaps between nodes.

$$\mathsf{GAT} \longrightarrow \mathsf{ATT} \longrightarrow \mathsf{TTA} \longrightarrow \mathsf{TAC} \longrightarrow \mathsf{ACA} \longrightarrow \mathsf{CAA}$$

Only **nodes** need to be encoded, as **edges** are inferred.

## How to encode the de Bruijn graph using as little space as possible?

## Memory usage

(illustration for k = 25)

- Explicit list : 2k ⋅ n bits

50 bits per node

- Self-information of n nodes:

[Conway, Bromage 11]

$$\log_2\left(\binom{4^k}{n}\right)$$
 bits

20 bits per node.

#### Bloom filter

Bit array to represent any set with a "precision" of  $\epsilon$ .

- a proportion  $\epsilon$  of elements will be wrongly included (*false positives*).

To represent a set of *n* elements, requires  $\approx 1.44 \log_2(\frac{1}{\epsilon}) \cdot n$  bits.

## Storing *k*-mers in a Bloom filter :

| k-mer | hash value |  |  |  |  |
|-------|------------|--|--|--|--|
| ATC   | 0          |  |  |  |  |
| CCG   | 0          |  |  |  |  |
| TCC   | 5          |  |  |  |  |
| CGC   | 6          |  |  |  |  |
|       |            |  |  |  |  |

| Bloom filter  |
|---------------|
| <u>, 1</u>    |
| 0             |
| 0             |
| 0             |
| 0             |
| <del></del> 1 |
| 1             |
| 0             |
| 0             |
| 0             |

#### Bloom filter

Bit array to represent any set with a "precision" of  $\epsilon$ .

- a proportion  $\epsilon$  of elements will be wrongly included (*false positives*).

To represent a set of *n* elements, requires  $\approx 1.44 \log_2(\frac{1}{\epsilon}) \cdot n$  bits.

## Storing k-mers in a Bloom filter :

| k-mer | hash value |  |  |  |  |
|-------|------------|--|--|--|--|
| ATC   | 0          |  |  |  |  |
| CCG   | 0          |  |  |  |  |
| TCC   | 5          |  |  |  |  |
| CGC   | 6          |  |  |  |  |
|       |            |  |  |  |  |

| Bloom filter |
|--------------|
| <u>1</u>     |
| 0            |
| 0            |
| 0            |
| 0            |
| <del></del>  |
| 1            |
| 0            |
| 0            |
| <b>0</b>     |

#### Queries:

Is the k-mer ATA (hash value 9) present? **No**.

#### Bloom filter

Bit array to represent any set with a "precision" of  $\epsilon$ .

- a proportion  $\epsilon$  of elements will be wrongly included (*false positives*).

To represent a set of *n* elements, requires  $\approx 1.44 \log_2(\frac{1}{\epsilon}) \cdot n$  bits.

Storing k-mers in a Bloom filter :

| k-mer | hash value |
|-------|------------|
| ATC   | 0          |
| CCG   | 0          |
| TCC   | 5          |
| CGC   | 6          |
|       |            |

| Bloom filter   |
|----------------|
| Diooiii iiitei |
| 71             |
| 0              |
| 0              |
| 0              |
| 0              |
| 1              |
| 1              |
| 0              |
| 0              |
| 0              |

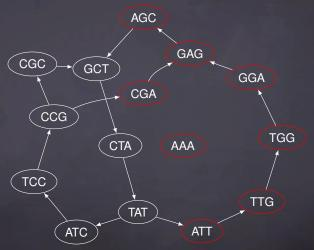
#### Queries:

Is the k-mer ATA (hash value 9) present? **No**.

AAA (hash value 0) present? **Yes**, maybe: either a true or a false positive.

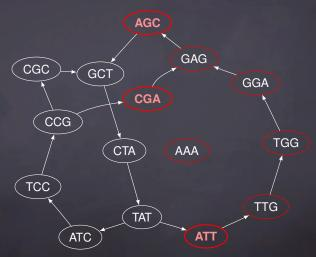
Set of **nodes**: {TAT, ATC, CGC, CTA, CCG, TCC, GCT} Graph as stored in a Bloom filter:

[Pell et al 12]



Black nodes : true positives ; Red nodes : false positives

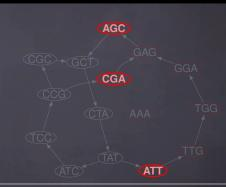
**Insight**: to **traverse** the graph from **true positive** nodes, only a **small fraction of the false positives** need to be **avoided** (*critical false positives, CFP*).



## Proposed method

Store **nodes** on **disk** for sequential enumeration, and in **memory** store the **Bloom filter** + the critical FPs **explicitly**.

| Bloom fil | ter |
|-----------|-----|
| 1         |     |
| 0         |     |
| 0         |     |
| 0         |     |
| 0         |     |
| 1         |     |
| 1         |     |
| 0         |     |
| 0         |     |
| 0         |     |



Nodes self-information:

$$\lceil \log_2 \binom{4^3}{7} \rceil = 30 \text{ bits}$$

Our structure size :

$$\underbrace{10}_{\text{Bloom}} + \underbrace{3 \cdot 6}_{\text{Crit. false pos.}} = 28 \text{ bits}$$

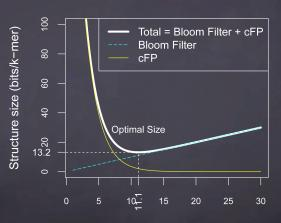
## Construction time (for *n* nodes)

Assume that *k*-mer arithmetic takes constant time.

- Bloom filter construction : O(n)
- cFP construction:
  - Enumeration of neighbors of all graph nodes, keeping only Bloom-positive neighbors: O(n)
  - Intersection between Bloom-positive neighbors and nodes, with limited memory usage :  $O(\frac{k}{\ln(k)}n)$

## **OPTIMAL BLOOM FILTER SIZE**

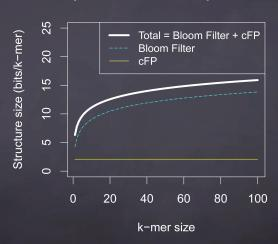
## Structure size per k-mer, k=27



Size of the Bloom filter (bits / k-mer)

### DEPENDENCE ON THE PARAMETER k

## Optimal structure size per k-mer



#### Result statement

The de Bruijn graph can be encoded using

$$\underbrace{1.44 \log_2(\frac{16k}{2.08})}_{\text{Bloom}} + \underbrace{2.08}_{\text{cFP}}$$

bits of memory per node.

k = 25: **13** bits per node.

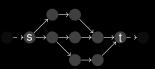
- Below the self-information (20 bits/node for k = 25)
- The part stored in memory doesn't support enumeration of nodes, only traversal

Graph-based assemblers typically **modify the graph** to remove artifacts (variants, errors).

Is it possible to perform  $de\ novo$  assembly with this (immutable) structure?  $\rightarrow$  Yes, using localized traversal. [RC DL, WABI 11]

### Traverse the graph greedily, according to these rules :

Will traverse: variant sub-graphs



BFS from s until a depth of breadth 1 is reached, keeping breadth < b and depth < d

Won't traverse : long branches



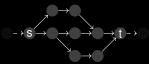
BFS from *s*, breadth remains > 1 for depths 1..*d* 

Example: Whole graph

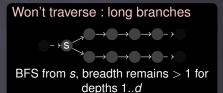


### Traverse the graph greedily, according to these rules :



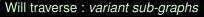


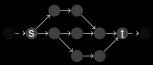
BFS from s until a depth of breadth 1 is reached, keeping breadth < b and depth < d



Example: Start with an empty graph

## Traverse the graph greedily, according to these rules :





BFS from s until a depth of breadth 1 is reached, keeping breadth < b and depth < d

Won't traverse : long branches



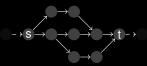
BFS from *s*, breadth remains > 1 for depths 1..*d* 

Example: Pick a new node, construct the first portion



### Traverse the graph greedily, according to these rules :

Will traverse : variant sub-graphs



BFS from s until a depth of breadth 1 is reached, keeping breadth < b and depth < d

Won't traverse : long branches



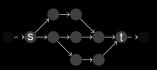
BFS from s, breadth remains > 1 for depths 1..d

Example: Construct the second portion



### Traverse the graph greedily, according to these rules :

Will traverse : variant sub-graphs



BFS from s until a depth of breadth 1 is reached, keeping breadth < b and depth < d

Won't traverse: long branches



BFS from s, breadth remains > 1 for depths 1..d

Example: Construct the third portion



### ASSEMBLER IMPLEMENTATION

## k-mer counting

- Need to determine the set of solid nodes (seen > x times)
- Current methods (e.g. Jellyfish) require more memory than our structure
- We designed a constant-memory k-mer counting procedure

### Graph traversal

- Nodes which have already been traversed need to be marked
- No extra information can be stored in our structure
- We used a separate hash table to remember if branching or dead-end nodes have already been visited.

Contigs construction Consensus from each path obtained by localized traversal

## PLAN

What is a de novo assembly

Description
Short Exercice

Some useful assembly theory

Graphs

Contigs construction

Exercice

How to evaluate an assembly

Reference-free metrics

Metrics using a reference

Exercice

Assembly software

DNA-seq assembly

Tins

Exercice

Minia

Short case study: assembling a human genome with Minia

## ASSEMBLING A HUMAN GENOME WITH MINIA

### Step 1 : Data preparation

- Download raw human genome reads from a public FTP server (SRX016231)
- 2. Decompress them
- 3. Create a list of all FASTQ files (HG\_reads.txt)

## ASSEMBLING A HUMAN GENOME WITH MINIA (2)

## Step 2: Running Minia

Command line:

./minia HG\_reads.txt 27 5 3000000000 human\_assembly

# ASSEMBLING A HUMAN GENOME WITH MINIA (3)

Step 3 : Evaluate results

| Human genome assembly     | Minia       | C. & B.   | ABySS       | SOAPdenovo |
|---------------------------|-------------|-----------|-------------|------------|
| Value of <i>k</i> chosen  | 27          | 27        | 27          | 25         |
| Contig N50 (bp)           | <b>1156</b> | 250       | 870         | 886        |
| Sum (Gbp)                 | 2.09        | 1.72      | <b>2.10</b> | 2.08       |
| > 95% Accuracy (%)        | <b>94.6</b> | -         | 94.2        | -          |
| Nb of nodes/cores         | 1/1         | 1/8       | 21/168      | 1/40       |
| Time (wall-clock, h)      | 23          | 50        | 15          | 33         |
| Memory (sum of nodes, GB) | <b>5.7</b>  | <b>32</b> | <b>336</b>  | <b>140</b> |

## CONCLUSION, WHAT WE HAVE SEEN

## - What is a good assembly?

- ▶ No total order
- Main metrics: N50, coverage, accuracy
- ▶ Use QUAST

#### - How are assemblies made?

- ► Typically, using a de Bruijn graph or a string graph.
- Errors and small variants are removed from the graph.
- Contigs are just simple paths from the graph.

### Assembly software

- Recommended software for Illumina data: SOAPdenovo2, Allpaths-LG
- Plethora of other software for custom needs : Minia for low-memory, SGA for very accurate assembly, etc..
- ▶ Recommended software for 454 data : Newbler, Celera

### - A few tips

- $\blacktriangleright$  How to choose k: always try many values
- ▶ Put the assembler inside a pipeline : error correction, scaffolding, gap-filling

### - Case study

How to assemble a human genome with Minia